
INCREDIBLE CORNER LOCATION IN DOWNTOWN SAN MATEO! 5 S. ELLSWORTH AVENUE, SAN MATEO, CA 94401



BLATTEIS REALTY CO

(NO INCORPORATED | EST. 1922

JEREMY BLATTEIS 415.321.7493 jfblatteis@blatteisrealty.com DRE #01460566 CARL WARD 415.321.7487 cward@blatteisrealty.com DRE #01968824

SIZE: ±3,160 W/MEZZANINE PLEASE CALL FOR PRICE CORNER OF BALDWIN & S ELLSWORTH AVAILABLE AUGUST 2024

What could be better?! This location offers a generous open layout, solid signage potential and directly across from 303 Baldwin Avenue, which consists of 64 residential units, over 60,000 square feet of office space and over 20,000 square feet of retail. In addition to the popular Wursthall restaurant, Jeffrey's Hamburgers, and many other well-known establishments are nearby. Come and join this exciting community!


ADDITIONAL FEATURES:

- Corner location
- High ceilings
- · Natural lighting
- Parking Opportunities
- · Open floor plan
- ADA restrooms
- · WALK SCORE® 99 (Walker's Paradise)
- TRANSIT SCORE® 46 (Some Transit)

PLEASE DO NOT DISTURB EMPLOYEES



INCORPORATED | EST. 1922



JEREMY BLATTEIS

415.321.7493 jfblatteis@blatteisrealty.com DRE #01460566

CARL WARD

415.321.7487 cward@blatteisrealty.com DRE #01968824

sfretail.net

This Statement with the information it contains is given with the understanding that all negotiations relating to the purchase, renting or leasing of the property described above shall be conducted through Blatteis Realty Company. The above information, while not guaranteed, has been secured from sources believed to be reliable. Blatteis Realty has not verified its accuracy and make no guarantees, warranty or representation regarding this information and it is published subject to the possibility of errors, omissions, changes of listing information including price, term, financing, or withdrawal without notice. We include projections, estimates, opinions and/or assumptions, for example only, and they may not represent current or future performance of the property. You should consult your tax and legal advisors before to verificates from the local city/town Planning Department before commercial property used and property owners to obtain all applicable required building permits and/or certificates from the local city/town Planning Department before commercial property used as a building can be built.













INCORPORATED | EST. 1922

JEREMY BLATTEIS

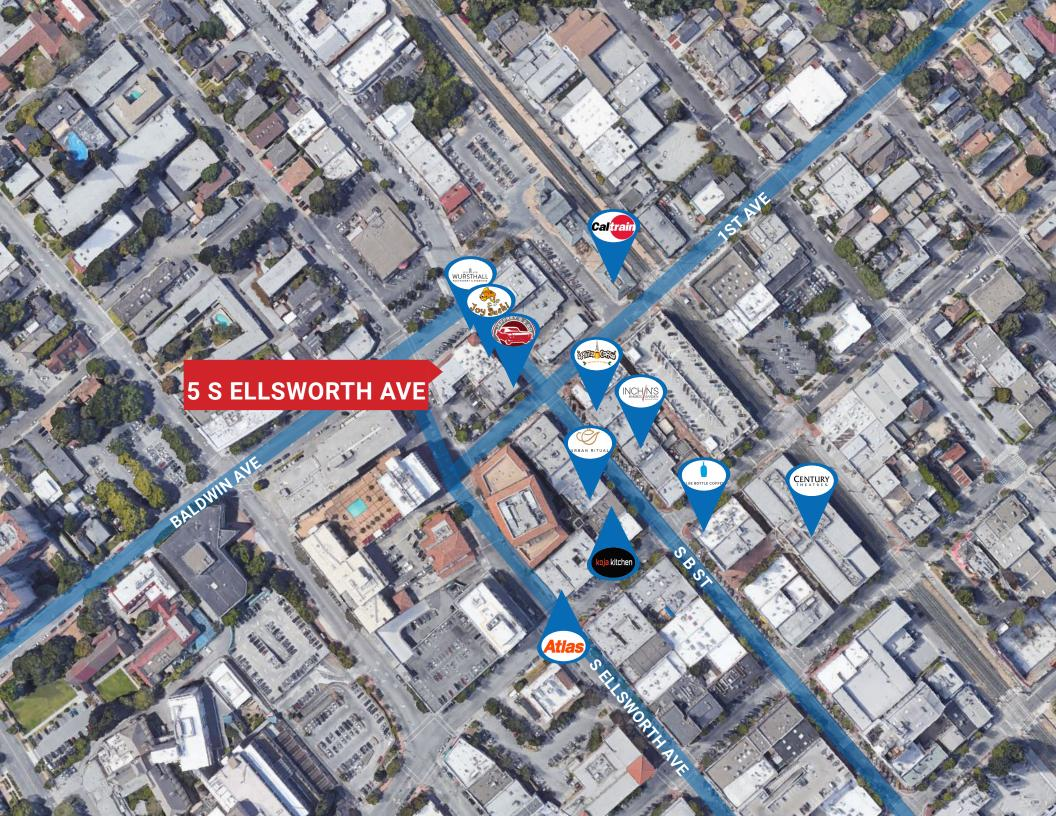
415.321.7493 jfblatteis@blatteisrealty.com DRE #01460566

CARL WARD

415.321.7487 cward@blatteisrealty.com DRE #01968824

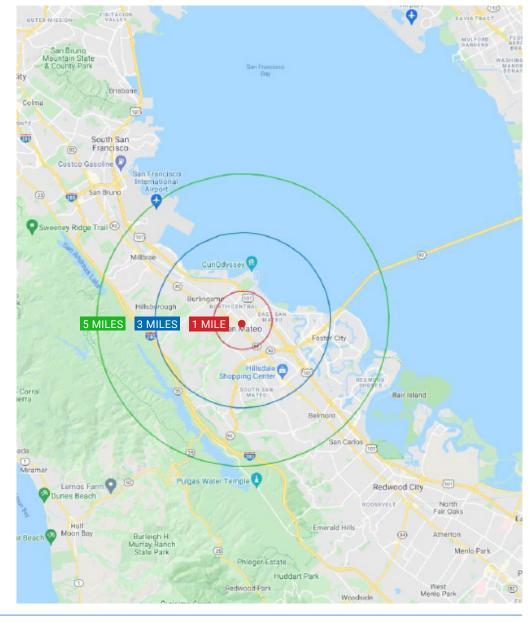
sfretail.net

This Statement with the information it contains is given with the understanding that all negotiations relating to the purchase, renting or leasing of the property described above shall be conducted through Blatteis Realty Company. The above information, while not guaranteed, has been secured from sources believed to be reliable. Blatteis Realty has not verified its accuracy and make no guarantees, warranty or representation regarding this information and it is published subject to the possibility of errors, omissions, changes of listing information including price, term, financing, or withdrawal without notice. We include projections, estimates, opinions and/or assumptions, for example only, and they may not represent current or future performance of the property. You should consult your tax and legal advisors before to verificates from the local city/town Planning Department before commercial property used and property over a building can be built.



DEMOGRAPHICS

| | 1 MILE | 3 MILES | 5 MILES |
|-----------------------|-------------|-------------|-------------|
| 2023 Total Population | 37,407 | 129,110 | 230,596 |
| 2028 Population | 35,996 | 125,353 | 223,391 |
| Pop Growth 2023-2028 | 3.77% | 2.91% | 3.12% |
| Average Age | 41 | 42 | 42 |
| 2023 Total Households | 14,422 | 51,336 | 90,978 |
| HH Growth 2023-2028 | 3.91% | 3.00% | 3.23% |
| Median Household Inc | \$130,640 | \$152,367 | \$165,246 |
| Avg Household Size | 2.50 | 2.50 | 2.50 |
| 2023 Avg HH Vehicles | 2.00 | 2.00 | 2.00 |
| Median Home Value | \$1,061,565 | \$1,080,493 | \$1,101,126 |
| Median Year Built | 1960 | 1961 | 1966 |





Source: Loopnet

INCORPORATED | EST. 1922

JEREMY BLATTEIS

415.321.7493 jfblatteis@blatteisrealty.com DRE #01460566

CARL WARD 415.321.7487

cward@blatteisrealty.com DRE #01968824

sfretail.net

This Statement with the information it contains is given with the understanding that all negotiations relating to the purchase, renting or leasing of the property described above shall be conducted through Blatteis Realty Company. The above information, while not guaranteed, has been secured from sources believed to be reliable. Blatteis Realty has not verified its accuracy and make no guarantees, warranty or representation regarding this information and it is published subject to the possibility of errors, omissions, changes of listing information including price, term, financing, or withdrawal without notice. We include projections, estimates, opinions and/or assumptions, for example only, and they may not represent current or future performance of the property. You should not a legal advisors before to verificates from the local city/town Planning Department before commercial property as can commence or a building can be built.